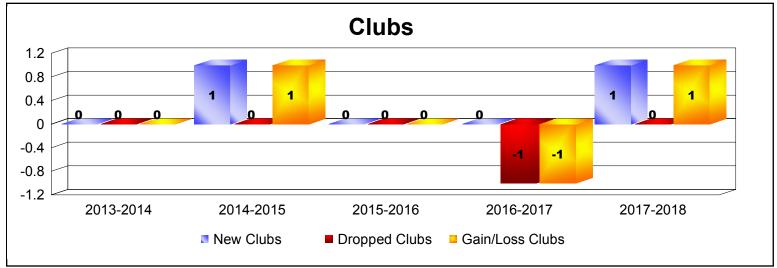
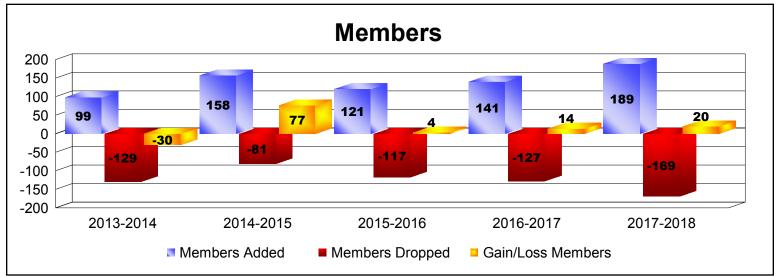
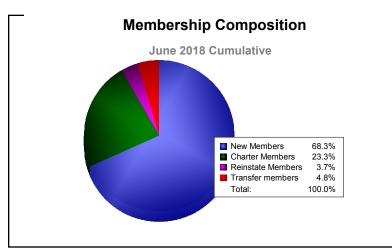
District J 1

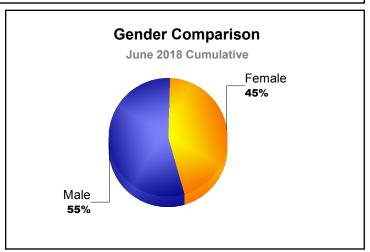
As of June 2018 Cumulative

Year	New Clubs	Dropped Clubs	Gain/ Loss Clubs	New Members	Charter Members	Reinstate Members	Transfer Members	Total Member Added	Total Members Dropped	Gain/ Loss Members
2013-2014	0	0	0	89	3	4	3	99	-129	-30
2014-2015	1	0	1	124	24	5	5	158	-81	77
2015-2016	0	0	0	111	2	5	3	121	-117	4
2016-2017	0	-1	-1	126	6	2	7	141	-127	14
2017-2018	1	0	1	129	44	7	9	189	-169	20
Average	0	0	0	116	16	5	5	142	-125	17









MBR0065 Page 1 of 1 8/27/2018 9:27:45AM